## eurøstyle

Assembly Instructions
MONTCLAIR Console Table





A (1 pc)

B (2 pcs)

C (2 pcs)

D (12 pcs)

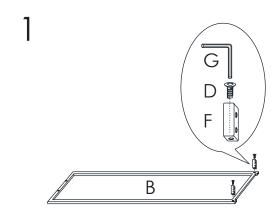
E (4 pcs)

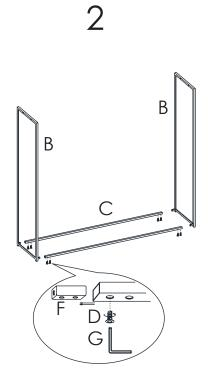
F (4 pcs)

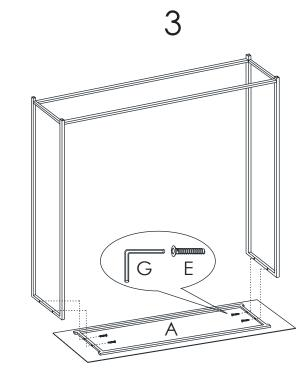


G (1 pc)

PLEASE NOTE: Check that you have received all components and hardware before assembling. If you are missing any parts, contact your retailer, or fax Eurø Style at 415.455.8033 or email: cs@gotoeurostyle.com.







During assembly, hand tighten screws only. When the screws are in place, tighten completely.