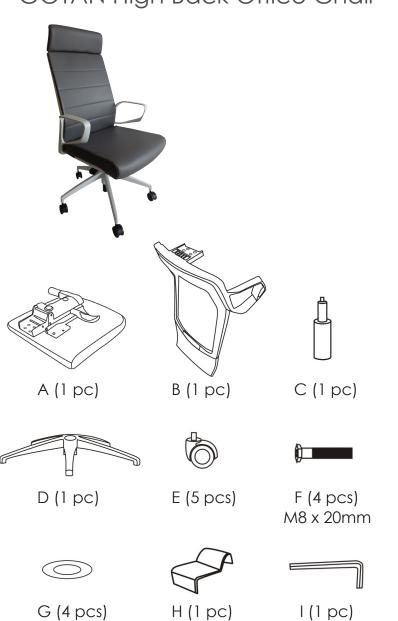
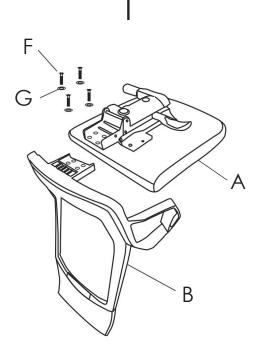
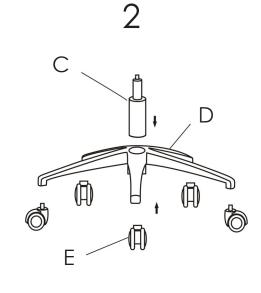
## eurøstyle.

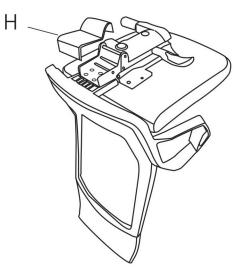
Assembly Instructions GOTAN High Back Office Chair PLEASE NOTE: Check that you have received all components and hardware before assembling. If you are missing any parts fax Euro Style at 415.455.8033 or email: claims@gotoeurostyle.com







3



During assembly, hand tighten screws only. When the screws are in place, tighten completely.

12.01.15 ar