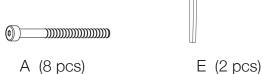
eurøstyle

Assembly Instructions
CLAUDIUS Extention Table



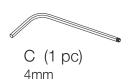


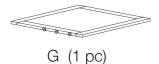
A (8 pcs) M6 x 60mm



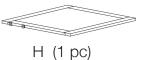
B (8 pcs)









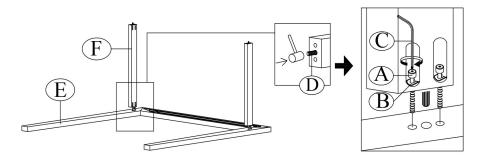


D (4 pcs)

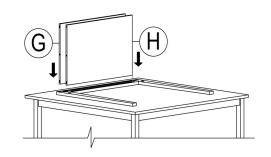
Revised 04.25.14 cy

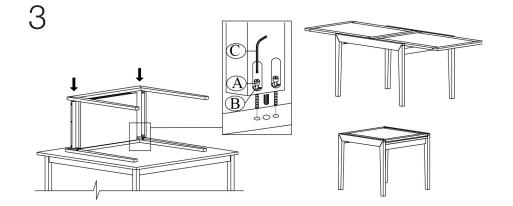
PLEASE NOTE: Check that you have received all components and hardware before assembling. If you are missing any parts fax Euro Style at 415.455.8033 or email: claims@gotoeurostyle.com

1



2





During assembly, hand tighten screw only. When the screw is in place, tighten completely.