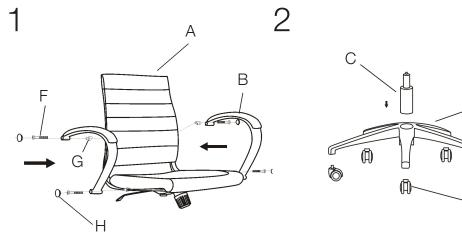
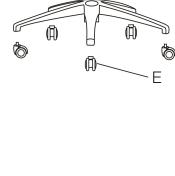
eurøstyle.

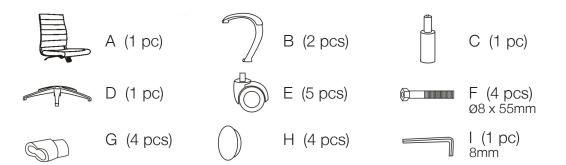
Assembly Instructions AXEL Low Back Office Chair PLEASE NOTE: Check that you have received all components and hardware before assembling. If you are missing any parts fax Euro Style at 415.455.8033 or email: claims@gotoeurostyle.com



З



D







During assembly, hand tighten screws only. When the screws are in place, tighten completely.